

#### **MAKING JOBS A PRIORITY**



# **TIIF Council Meeting**

11/16/2023



## Agenda

- Welcome and Introductions
- Approval of the July 26, 2023, Meeting Minutes
- Status of Previous Approvals
- Vote on Requests for Reassignments, Extensions and Progress Payments
- Review of and Vote on Received TIIF Grant Applications
- Executive Session (AS NECESSARY)
- Future Meetings
- Public Comment
- Adjournment





#### Excellence in Transportation, Exce.

**Every Trip.** We strive to make every trip taken in Delaware safe, reliable and convenient for people and commerce.

#### **Every Mode.**

We provide safe choices for travelers in Delaware to access roads, rails, buses, airways, waterways, bike trails and walking paths.

**Every Dollar.** We seek the best value for every dollar spent for the benefit of all.

#### Everyone.

We engage our customers and employees with respect and courtesy as we deliver our services.





#### SAFETY

	2023	Neer	2022		Vera	<u>2021</u>	
Fatalities	122	135	-to-Date	Totals 164	123	-to-Date	Totals 139
Delaware Residents	96	100	↓ -4%	120	103	↓ -7%	119
		Pe	erson Types				
Vehicle Occupant	81	81	0%	103	75	1 8%	84
Pedestrian	21	27		32	22		29
Bicyclist	5	6	♣ -17%	7	2	150%	2
Motorcyclist	15	21	♣ -29%	22	24	+ -38%	24
		С	rash Types				
Curve Related	27	15	<b>1</b> 80%	19	20	<b>1</b> 35%	23
<b>Roadway Departure</b>	66	44	1 50%	55	54	1 22%	58
Intersection Related	29	44	♣ -34%	50	45	♣ -36%	54
Median Crossover	8	6	1 33%	8	7	14%	7
Wrong Way	1	5	-80%	7	0	1 N/A	0
Work Zone	9	3	1 200%	4	6	<b>1</b> 50%	8





DELAWARE 2021-2025 Strategic Highway Safety Plan: Toward Zero Deaths





## Status of Previous Approvals



Total amount awarded to date: \$37,551,646.57 Total jobs created/maintained: 13,033 Current Amount Available for Awards: \$16,468,353.43

# of Jobs Construction # of Jobs Relocated/ Started Project Name Awarded Amount Created Maintained Y/N/C(omplete) ROUND ONE (Term Ends 10/2023) Award Amount Total Jobs Incyte (Grant term extended to 10/2025) 1.092.154.00 952 \$ 1803 851 Ν CHRF LLC \$ 250.000.00 67 18 49 С **FMIVII LLC** 600,000.00 159 159 С \$ 25 \$ 521,929.10 45 Lakeshore Motor Company 20 Ν 96 Miller Metal Fabrication \$ 313,000.00 6 90 Y 137 С NKS Distributors \$ 1,151,816.90 133 4 TidalHealth(fka Peninsula Regional Health Systems) \$ 3,570,000.00 150 150 Ν 1314 TOTAL \$ 7,498,900.00 1143

ROUND TWO (Term Ends 2/2024)	Aw	ard Amount	Total Jobs			
1313 Owner, LLC (Grant term extended to 2/2026)	\$	825,000.00	2800	1000	1800	Y
City of Seaford -Ross Business Park	\$	750,156.00	1100	1100	0	С
Claymont Properties	\$	395,091.62	4630	4630	0	С
LPC First State Holding (fka D2 Pencader)	\$	4,489,794.93	182	182		Y
M and E Properties, LLC	\$	225,000.00	10	8	2	Ν
Whitehall Ventures	\$	1,100,000.00	72	72		Y
TOTAL	\$	7,785,042.55		6992	1802	

ROUND THREE (Term Ends 11/2024)	Award Amount		Total Jobs			
KSIP I Piccard LLC (fka Churchmas 273 LLC) (Grant term ends 3/2026)	\$	2,500,000.00	90	90		Y
STA Pharmaceutical USA	\$	2,100,000.00	500	500		Y
Light Action/City of Wilmington	\$	3,673,800.00	80	16	64	Ν
The Challenge Program LLC/City of Wilmington	\$	1,003,300.00	19	12	7	Ν
TOTAL	\$	9,277,100.00		618	71	

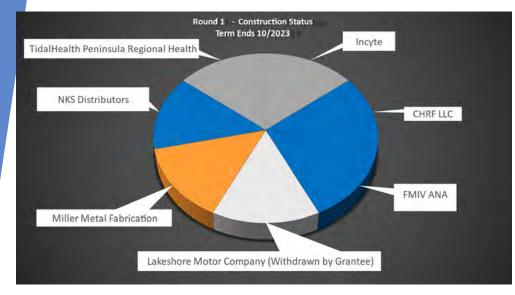
ROUND FOUR (Term Ends 3/2025)	Award Amount	Total Jobs			
Bayhealth Route 9	\$ 978,722.41	69	61	8	С
TOTAL	\$ 978,722.41		61	8	

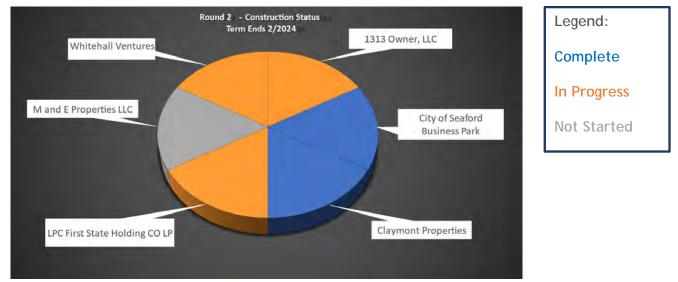
ROUND FIVE (Term Ends 8/2025)	Av	vard Amount	Total Jobs		
Devreco LLC	\$	396,814.00	37	37	Y
Plantations Medical Center LLC	\$	1,685,979.36	161	161	Y
TOTAL	\$	2,082,793.36		198	

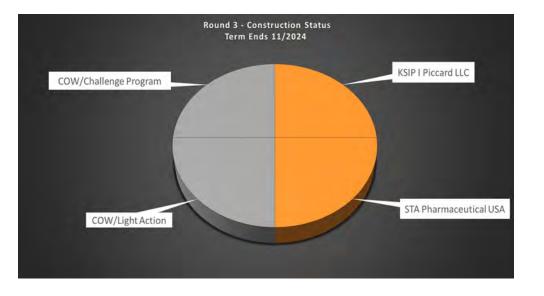
ROUND SIX (Term Ends 2/2026)	Aw	ard Amount	Total Jobs		
Snead Property Management LLC	\$	128,005.36	24	24	Y
City of Milford Industrial Park	\$	2,766,799.89	43	43	N
TOTAL	\$	2,894,805.25		67	

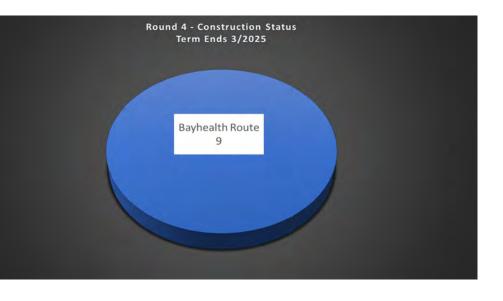
ROUND SEVEN (Term Ends 6/2026)	A	ward Amount	Total Jobs			
McCormick & Associates of Middletown LLC	\$	105,298.00	14	8	6	Ν
TOTAL	\$	105,298.00		8	6	
ROUND EIGHT (Term Ends 8/2026)	A	ward Amount	Total Jobs			
PR-Stoltz Ventures LLC	\$	4,028,130.00	610	610		Y
KSIP I Piccard LLC (Grant term ends 3/2026)	\$	2,900,855.00	135	135		Y
TOTAL	\$	6,928,985.00		745		
GRAND TOTALS	\$	37.551.646.57		10003	3030	

#### Status of Previous Approvals (continued)



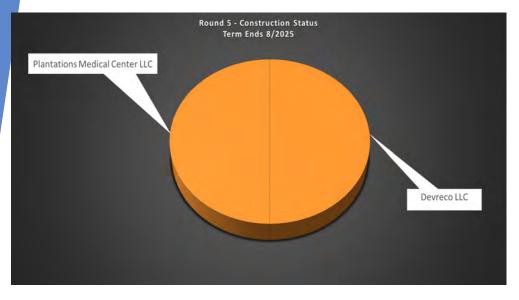


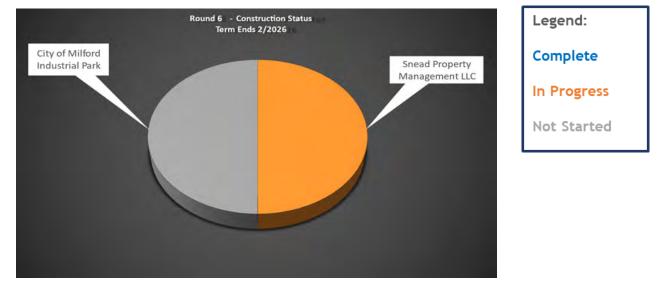





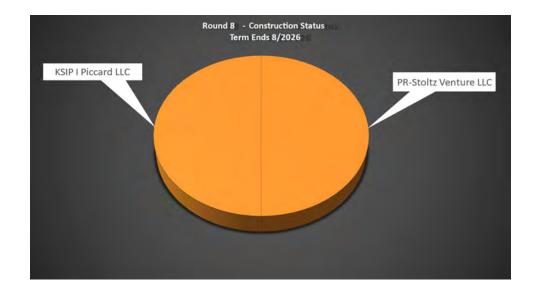


#### Status of Previous Approvals (continued)







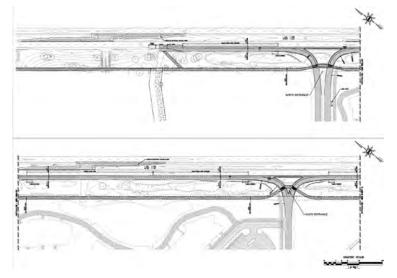






### TidalHealth Peninsula Regional, Inc. (Round 1)

- Project Description: Approved in Round 1 for an award of \$3,570,000.00, signed TIIF Agreement dated October 12, 2020
- TIIF Scope of Work (anticipated):
  - Two right-in/right-out entrances with turn lanes, closure of median crossovers, shared-use path
- Employment Standard: 150 jobs proposed





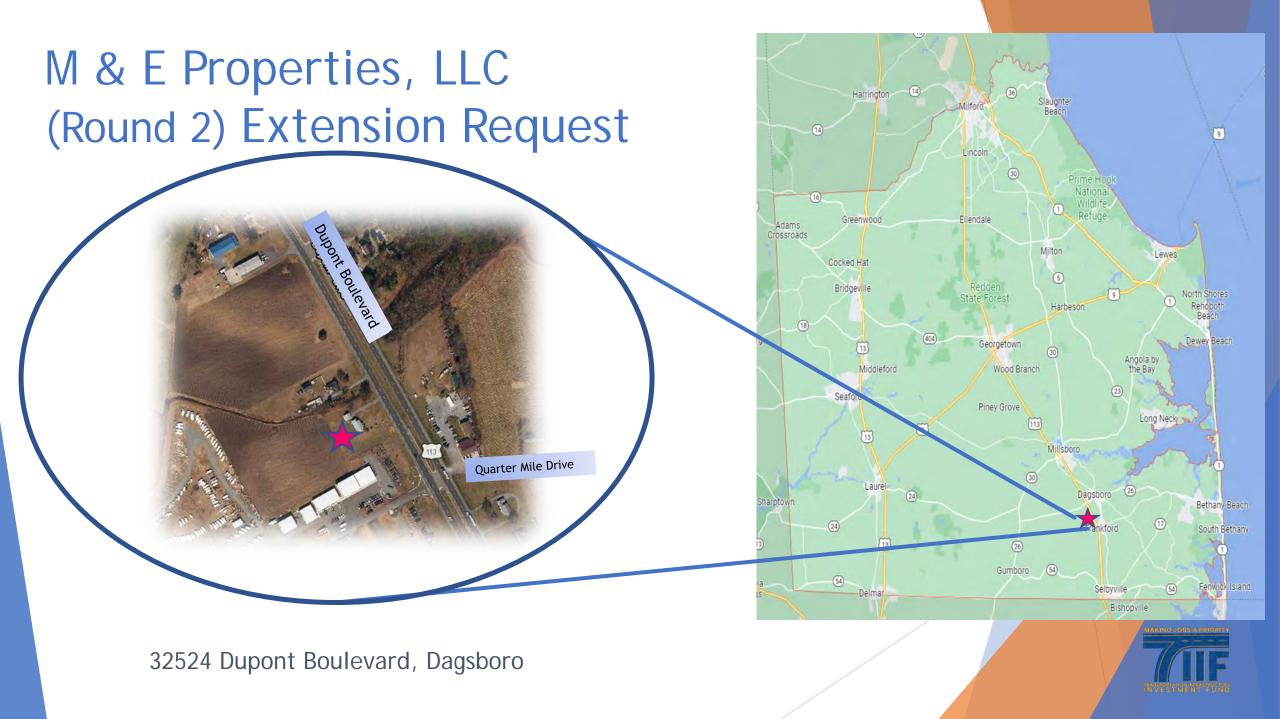
## TidalHealth Peninsula Regional, Inc. (Round 1)

- The Applicant has requested a grant term extension of two years to expire October 2025
  - Admin Code 2312, sec. 6.4 The Council will establish the term of the Grant and the reimbursement schedule. The Council may make recommendation on limitations or grant extensions and may only be withdrawn as set forth in subsection 6.3.

#### ► Discussion

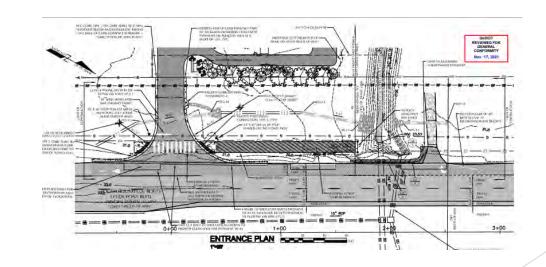
#### ► Vote





#### M & E Properties, LLC (Round 2)

- Project Description: Approved in Round 2 for an award of \$225,000.00, signed TIIF Agreement dated February 19, 2021;
- ► TIIF Scope of Work:
  - Widening for right-turn lane into entrance, guardrail installation at existing culvert (safety improvement)
- Employment Standard: 8 jobs proposed, 2 jobs relocated





### M & E Properties, LLC (Round 2)

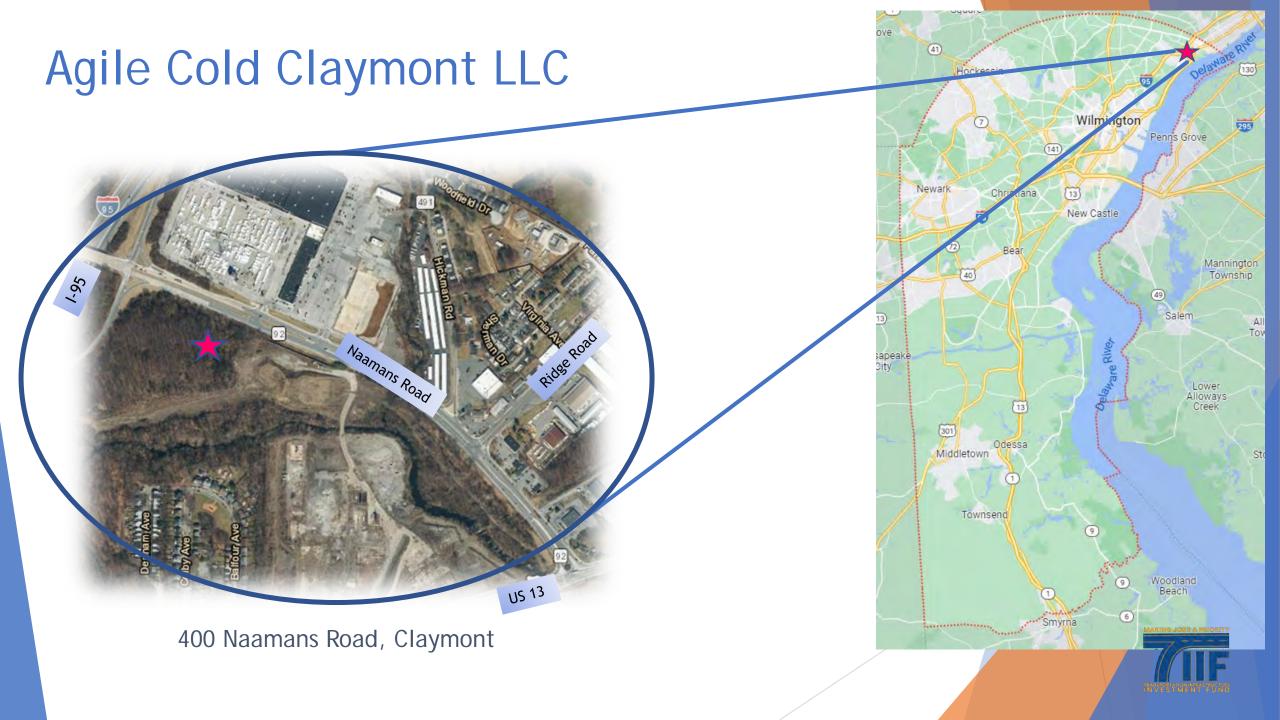
The Applicant has requested a grant term extension of two years to expire February 2026

Admin Code 2312, sec. 6.4 The Council will establish the term of the Grant and the reimbursement schedule. The Council may make recommendation on limitations or grant extensions and may only be withdrawn as set forth in subsection 6.3.

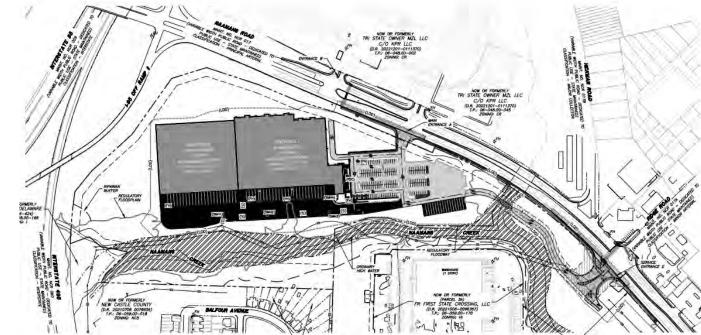
#### ► Discussion

#### Vote













- Project Description: Two buildings totaling 275,000 sq. ft. automated cold storage of imported fruits, vegetables and protein, with distribution to Northeast, mid-Atlantic and west to Chicago.
  - Phase 1 building = 175,000 sq. ft., Phase 2 building = 100,000 sq. ft.
  - Received Site Readiness Fund award of \$4.56 million in August 2023;
  - DelDOT Traffic Operations added Blanket Permit Load Code 14 through revision to 2 DE Admin Code §2405 (effective 6/11/23) to support hauling of product from Packer Marine Terminal in PA to proposed Agile site.
- TIIF Scope of Work:
  - Right-in/right-out/left-in site entrance(opposite entrance to former Tristate Mall) w/ right turn lane and left turn lane modifications;
  - ▶ Full movement entrance to create 4<sup>th</sup> leg at Ridge Rd./Naamans Rd. intersection w/ signal modifications
  - Signalized ped crossing at existing signal at entrance to former Tristate Mall;
  - Shared use path along Naamans Rd. from signalized crossing east along site frontage
  - Bus stop on frontage east of Ridge Road
  - Engineering design and construction inspection
- Employment Standard: 130 New Jobs in Year 3
- Public Endorser: Councilman John Cartier, Eighth District, NCC



- Financial Stability: \*CONFIDENTIALITY OF FINANCIALS WAS REQUESTED\* No items of concern; validly organized and in good standing; no compliance issues with other state agencies, no labor law violations
- Performance Measures:

			1
		TIIF Investment	TIIF Investment Under
Project Name/Type of Business	Frontage Road	Requested	Consideration
Agile Cold Claumant I I C/Defrigonated & Energy Food Stanger	Naamans Road (NCR 017)	\$2 442 591 00	62 242 591 00
Agile Cold Claymont LLC/Refrigerated & Frozen Food Storage	Naamans Koau (NCK 017)	\$2,442,581.00	\$2,342,581.00
Performance Measures	Data		
Total Jobs Created/Maintained by Year 1	64		
Total Jobs Created/Maintained by Year 3	130		
	Turn lanes at entrances,		
Public Benefit - Transportation Safety	signalized ped crossings		
	Sidewalk across frontage from		
	former Tristate Mall entrance to		
Public Benefit - Transportation Connectivity	south of Ridge Rd		
Public Benefit - Transportation Investment (TIIF \$ Investment/ADT Volume on			
Frontage Roads)	\$204.24		
Public Benefit - Services	Bus pad on EB Naamans Rd		
State Strategies Investment Level	1		
Employment Impact (TIIF \$ Investment/Total Jobs Year 3)	\$18,019.85		
Employment Impact (No. of Jobs Created per Federal Tax Bracket 2023)			
	12% tax bracket: 3 jobs	\$11,001-\$44,725	
	22% tax bracket: 124 jobs	\$44,726-\$95,375	
	24% tax bracket: 3 jobs	\$95,376-\$182,099	
	32% tax bracket: N/A jobs	\$182,100-\$231,249	
	35% tax bracket: N/A jobs	>\$231,250	
Developer Financial Commitment (TIIF \$ Investment/Developer Site \$ Investment)	1.74%		
Other Current Grant Funding Sources/Applications	\$4,560,000.00	Strategic Fund	
IMPLAN Assessment - Projected Annual State and Local Tax Collections Increase	\$1,112,543.19		



- Summary: The Applicant has requested \$2,342,581.00
- ► Discussion
- ► Vote





















BECKER MORGAN SEAFORD DE 202070.00







BECKER SEAFORD INNOVATION CENTER



- Project Description: Redevelopment of former Nylon Capital Shopping Center to create a workforce training and opportunity hub, to include The Mill coworking space, an education component, a healthcare component, applied behavioral therapy center for special needs children, childcare/early childhood education totaling over 70,000 sq. ft., plus an existing and proposed retail component.
  - Site is directly adjacent to areas that fall in 90-95<sup>th</sup> percentile for Unemployment Rate and Limited English-Speaking indices, per EPA's Environmental Justice Mapping Tool.
- TIIF Scope of Work:
  - W. Stein Highway: Mill & overlay, updated striping, signage & curb ramps, utility relocations (underground to eliminate poles in ped facilities and out of clear zone).
  - Atlanta Road: Mill & overlay, restriping to create center 2-way left turn lane, sidewalk along site frontage, ped crossing at Oak Street, utility relocations (underground)
  - Sussex Avenue: Mill & overlay, sidewalk along site frontage, consolidate access points, additional lighting, utility relocations
  - S. Tull Drive: Mill & overlay, eliminate access points, additional lighting
  - Engineering design, construction inspection, construction contingencies and utility relocation contingencies
- Employment Standard: 115 jobs created in Year 3
- Public Endorser: Trisha Newcomer, Director of Economic Development & Community Relations, City of Seaford



- Financial Stability: \*CONFIDENTIALITY OF FINANCIALS WAS REQUESTED\* No items of concern; validly organized and in good standing; no compliance issues with other state agencies, no labor law violations
- Performance Measures:

			TIIF Investment Under		
Project Name/Type of Business	Frontage Roads	TIIF Investment Requested	Consideration		NOTES
	W. Stein Highway (SR 20) Atlanta Road (SCR 991)				
Seaford Commercial 28 LLC	Sussex Avenue				
Seaford Innovation Center/Workforce Development Center	S. Tull Drive	\$4,695,879.00	\$4,695,879.00		
Performance Measures	Data	1			
Total Jobs Created/Maintained by Year 1	0				
Total Jobs Created/Maintained by Year 3	115				
	Upgrade curb ramps to ADA,				
	remove poles from Sidewalk,				
	updated signing and striping				
Public Benefit - Transportation Safety	TWLTL on Atlanta Rd				
	Ped crossing of Atlanta Rd to				
Public Benefit - Transportation Connectivity	coneect site with neighborhood				
Public Benefit - Transportation Investment (TIIF \$ Investment/ADT Volume on					
Frontage Roads)	\$389.73				
	Site served by DTC Flex Route				
Public Benefit - Services	903, upgrade signage				
					90-95th percentile for
State Strate in Investment I and					Unemployment Rate and
State Strategies Investment Level					Limited English Speaking
	1				indices
Employment Impact (TIIF \$ Investment/Total Jobs Year 3)	\$40,833.73				
Employment Impact (No. of Jobs Created per Federal Tax Bracket 2023)					
SEE ALSO IMPLAN ASSESSMENT	12% tax bracket: jobs	\$11,001-\$44,725	Higher Ed	20	\$59,510-\$97,830
	22% tax bracket: jobs	\$44,726-\$95,375	Small Business	45	\$49,310-\$120,540
	24% tax bracket: jobs	\$95,376-\$182,099	Nonprofit	11	\$35,520-\$68,690
	32% tax bracket: jobs	\$182,100-\$231,249	Healthcare	19	\$35.000-\$352,680
	35% tax bracket: jobs	>\$231,250	ECE/Childcare	14	\$35,000-\$51,890
			Retail	6	\$35,000-\$35,630
Developer Financial Commitment (TIIF \$ Investment/Developer Site \$ Investment)	8.84%				53138318
Other Current Grant Funding Sources/Applications	\$20 million - ARPA	\$5.1 million Seaford + State			
IMPLAN Assessment - Projected Annual State and Local Tax Collections Increase	\$1,172,202.00				

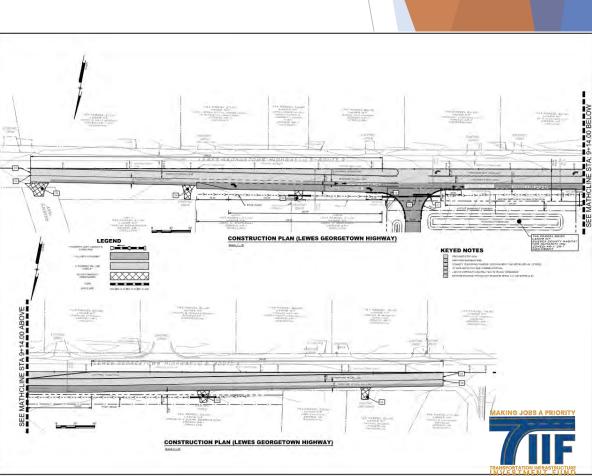


- Summary: The Applicant has requested \$4,695,879.00
- ► Discussion
- ► Vote









- Project Description: A 20,000 sq. ft. expansion of the existing ReStore facility to increase donated product and sales to offset costs within SCHFH's administrative and program departments, i.e., home construction and home repairs, creating more affordable homeownership opportunities and cost-saving services for low-income local residents.
- ► TIIF Scope of Work:
  - Widening and restriping of US 9 to create a protected left turn lane and right turn lane into the site entrance, utility relocation, increased entrance width and curbed radii
  - Engineering design, construction inspection, contingencies
- Employment Standard: 17 (9 new full-time and 8 existing part- to full-time) new jobs proposed in Year 3
- Public Endorser: Senator Russ Huxtable, 6<sup>th</sup> District



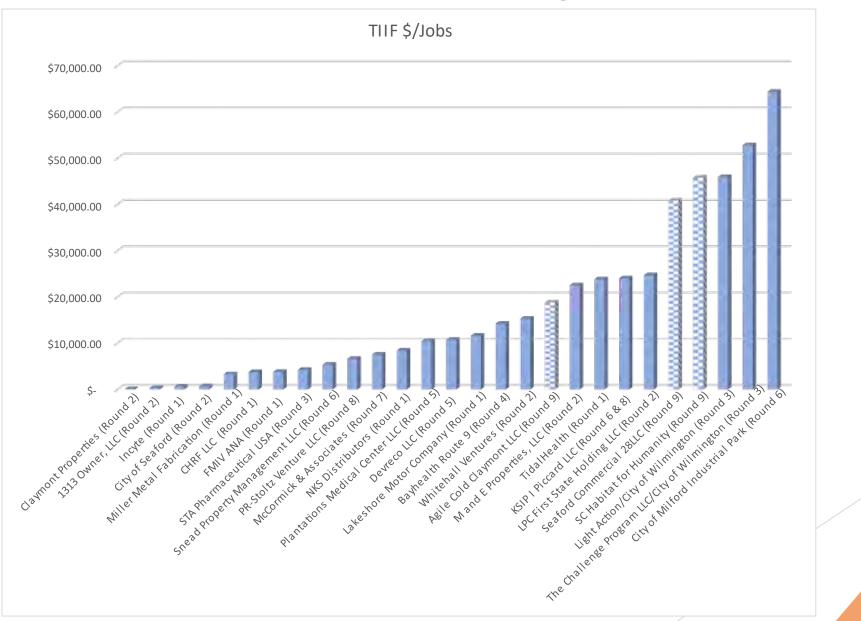
- Financial Stability: \*CONFIDENTIALITY OF FINANCIALS WAS REQUESTED\* No items of concern; validly organized and in good standing; no compliance issues with other state agencies, no labor law violations
- Performance Measures:

		TIIF Investment	TIIF Investment Under
Project Name/Type of Business	Frontage Road(s)	Requested	Consideration
Sussex County Habitat for Humanity/Non-profit Retail/Affordable Housing	Lewes-Georgetown Highway (US 9)	\$1,969,000.00	\$1,969,000.00
Performance Measures	Data		
Total Jobs Created/Maintained by Year 1	26		
Total Jobs Created/Maintained by Year 3	43	]	
	Dedicated RTL and LTL on US 9/utility		
Public Benefit - Transportation Safety	pole relocations		
Public Benefit - Transportation Connectivity			
Public Benefit - Transportation Investment (TIIF \$ Investment/ADT Volume on			
Frontage Roads)	\$125.45		
Public Benefit - Services	Indirect creation of affordable housing		
			1/2 mile from urban land
			uses (Lewes)
State Strategies Investment Level			SC Comp plan classified as
			business corridor (Sec.
	4		13.3.5, pg. 13-33
Employment Impact (TIIF \$ Investment/Total Jobs Year 3)	\$45,790.70		
Employment Impact (No. of Jobs Created per Federal Tax Bracket 2023)			
SEE ALSO ORG CHART	12% tax bracket: 11 jobs	\$11,001-\$44,725	
	22% tax bracket: 5 jobs	\$44,726-\$95,375	
	24% tax bracket: N/A jobs	\$95,376-\$182,099	
	32% tax bracket: N/A jobs	\$182,100-\$231,249	
	35% tax bracket: N/A jobs	>\$231,250	
Developer Financial Commitment (TIIF \$ Investment/Developer Site \$ Investment)	79.24%		
Other Current Grant Funding Sources/Applications	_		
IMPLAN Assessment - Projected Annual State and Local Tax Collections Increase	\$36,594.93		

- Summary: The Applicant has requested \$1,969,000.00
- ► Discussion
- ► Vote



#### **TIIF All Rounds Awards Comparison**





## Executive Session (AS NEEDED)

MANDAS JOAS A PROPERTY TIME TO A PROPERTY RECEIPTION OF THE PROPERTY FOR THE


## **Future Meetings**

Next submission deadline is Monday, 1/22/2024

- ▶ Next Council Meeting is Tuesday, 4/2/2024 at 11 a.m.
- 2024 Meeting dates are published on the TIIF website, <u>de.gov/tiif</u>



## Public Comment





# Adjourn

#### Thank You!

